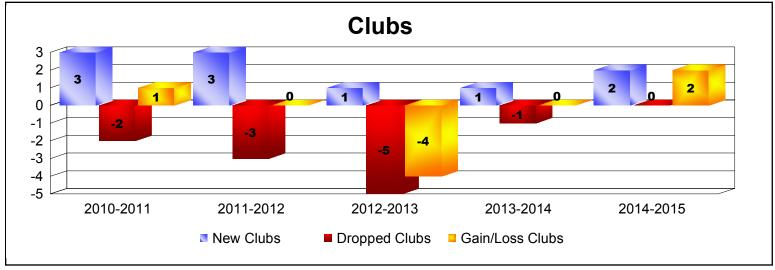
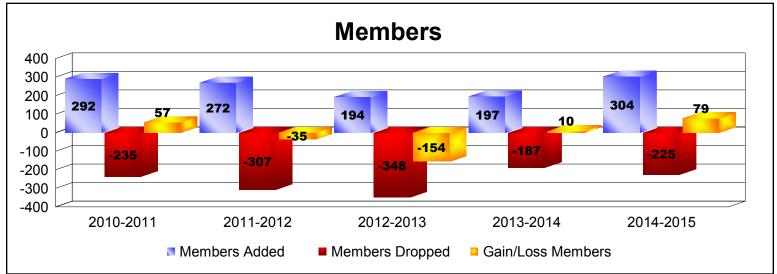
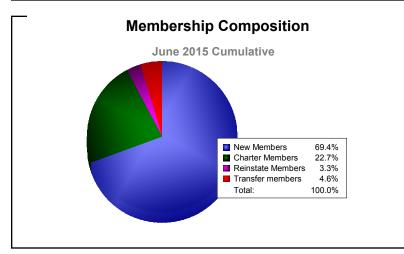
District 118 Y

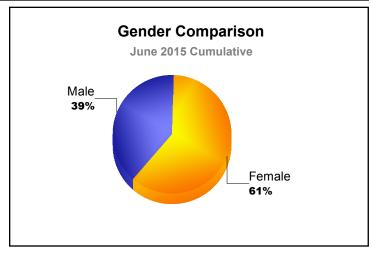
As of June 2015 Cumulative

Year	New Clubs	Dropped Clubs	Gain/ Loss Clubs	New Members	Charter Members	Reinstate Members	Transfer Members	Total Member Added	Total Members Dropped	Gain/ Loss Members
2010-2011	3	-2	1	166	89	14	23	292	-235	57
2011-2012	3	-3	0	171	72	8	21	272	-307	-35
2012-2013	1	-5	-4	127	29	7	31	194	-348	-154
2013-2014	1	-1	0	149	31	1	16	197	-187	10
2014-2015	2	0	2	211	69	10	14	304	-225	79
Average	2	-2	0	165	58	8	21	252	-260	-9









MBR0065 Page 1 of 1 7/23/2015 9:09:11AM